

R&S®NGP800 POWER SUPPLY SERIES Boost your efficiency with quad-core power



Boost your efficiency with quad-core power

The five models with 400 W or 800 W provide maximum power at a variety of operating points. The two or four 200 W outputs can each supply up to 64 V or up to 20 A. Electrically equivalent outputs can be wired in series or parallel for up to 250 V or 80 A.

All R&S[®]NGP800 power supplies include remote sense terminals, a USB port and a LAN interface. A user-installable GPIB interface, a digital trigger I/O, an analog input and a wireless LAN interface are optional, making these instruments great on the bench or in an automated test system. The perfect choice for

R & D	Manufacturing	Your benefit	Features
		Power four DUTs simultaneously	 Up to four independent, floating outputs All outputs galvanically isolated Space, cost and time efficient
		Maximum power at various operating points	► FlexPower
Automotive	General purpose		 Up to 80 A when connected in parallel Up to 250 V when connected in series
		All you need at a glance	 Large high resolution touchscreen Built-in measurements Detailed statistics

Key specifications		
Number of channels	R&S®NGP802, R&S®NGP822	2
	R&S®NGP804, R&S®NGP824, R&S®NGP814	4
Total output power	R&S®NGP802, R&S®NGP822	max. 400 W
	R&S®NGP804, R&S®NGP824, R&S®NGP814	max. 800 W
Programming/readback resolution (voltage)	All models	1 mV
Programming/readback resolution (current)	All models	0.5 mA
Voltage per channel	R&S®NGP802, R&S®NGP804, R&S®NGP814 (CH1, CH2)	0 V to 32 V
	R&S®NGP822, R&S®NGP824, R&S®NGP814 (CH3, CH4)	0 V to 64 V
Current per channel	R&S®NGP802, R&S®NGP804, R&S®NGP814 (CH1, CH2)	20 A
	R&S®NGP822, R&S®NGP824, R&S®NGP814 (CH3, CH4)	10 A
Output power per channel	All models	200 W

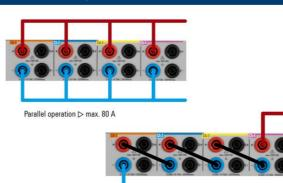


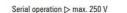
Large high resolution touchscreen

Ch1 CV 🗘 🕑 🕑	α © ♥ ₱	SCPI 🔤 Ch3 CV 🛈 🕅 🕑	ii 🤋 🚺 10:33:08 64 CC ⓒ ♡ ₱
🏶 🔀 200.0 W	🏶 🔀 200.0 W	🌣 🏹 200.0 W	🏶 🔀 200.0 W
32.000 V	10.000 V	32.000 V	10.000 V
32.000 V	10.000 V	32.000 V	10.000 V
6.250 A	20.000 A	6.250 A	20.000 A
6.250 A	20.000 A	6.250 A	20.000 A

The home screen gives a clear overview of all channels. Each channel can be selected for a more detailed view containing a wide variety of additional information such as statistics and icons indicating the status of set protection levels and special functions.


Parallel and serial operation





For applications requiring more voltage or current, the outputs can be connected in series or parallel to attain up to 250 V (R&S®NGP824) or 80 A (R&S®NGP804). When using the tracking function, the voltage and current are simultaneously adjusted on all selected channels.

Ordering information	
Base unit	ltem
Two-channel power supply, 400 W, 2 x 32 V / 20 A $$	R&S®NGP802
Four-channel power supply, 800 W, 4 x 32 V / 20 A $$	R&S®NGP804
Four-channel power supply, 800 W, 2 x 32 V / 20 A, 2 x 64 V / 10 A	R&S®NGP814
Two-channel power supply, 400 W, 2 x 64 V / 10 A $$	R&S [®] NGP822
Four-channel power supply, 800 W, 4 x 64 V / 10 A $$	R&S®NGP824
Hardware options	
IEEE-488 (GPIB) interface	R&S®NG-B105
Software options	
Wireless LAN remote control	R&S®NGP-K102
Digital trigger I/O	R&S®NGP-K103
Analog input	R&S®NGP-K107
System components	
19'' rack adapter, 2 HU	R&S [®] ZZA-GE23



2 × 32 V / 20 A R&S®NGP804 4-ch power supply, 800 W

2-ch power supply, 400 W

R&S®NGP802

4 × 32 V / 20 A

R&S®NGP824

4 × 64 V / 10 A

R&S®NGP814

4-ch power supply, 800 W 2 × 32 V / 20 A 2 × 64 V / 10 A R&S®NGP822

2-ch power supply, 400 W 2 × 64 V / 10 A

Data logging 4-ch power supply, 800 W

More functions

EasyRamp

LOG

Output delay



Save/recall device settings





Remote sensing





Analog input

Built-in measurements

User adjustment

Digital trigger I/O

Rohde & Schwarz GmbH & Co. KG | Europe, Africa, Middle East +49 89 4129 12345 | North America 1 888 TEST RSA (1 888 837 87 72) Latin America +1 410 910 79 88 | Asia Pacific +65 65 13 04 88 | China +86 800 810 82 28 / +86 400 650 58 96

www.rohde-schwarz.com | customersupport@rohde-schwarz.com

R&S® is a registered trademark of Rohde & Schwarz GmbH & Co. KG | PD 3609.9357.32 | Version 01.10 | March 2020 (af) Trade names are trademarks of the owners | R&S®NGP800 power supply series | Data without tolerance limits is not binding Subject to change | © 2020 Rohde & Schwarz GmbH & Co. KG | 81671 Munich, Germany